Useful Words

Together

Build

Join

Warm

Cool

Rooms Furniture





English Language Arts

Useful words

Digraph Story Books

Understanding

Hello Ist graders!

This month, we will be learning new phonic sounds group. These are digraphs, 2 letters forming I sound. Do you know the sound of these letters:

Ai, j, oa, ie, ee, or

We will also do our Raz-Kids in school.

Let's do our best this month!

Mr. Bautista







Physical Education

Radio exercise

Useful Words

Ball toss

Tug of war

Teamwork

Hello Ist graders!

Our mini sports festival is coming soon. There will be lot of activities on that day.

We will play ball toss, tug of war and many other fun activities.

Let us have a fun and memorable sports festival!

Mr. Bautista





Arts and Craft

The world is a canvas for our imagination.

It's autumn now and the leaves around us will change to a beautiful color soon. This month, we will begin our Miniature House project. We will be using recycled materials like boxes, toilet paper rolls, paper cups, trays, etc. to create a small house with different rooms, furniture and decorations.













Please bring your materials by: Wednesday, November 4th

Hello Ist graders!



Mathematics

Useful words

Shapes

Dot

Line

Closed

Calculate





Do you know how to say these in English?

This month, we will be learning about shapes.





We will also learn how to calculate 3 numbers in I math sentence.

Mr. Bautista





English Language Arts



Shades of Meaning

Hello my dear 2nd Graders!



This month, we are going to learn more about our anchor text Jack and the Wolf.

Jack and the Wolf is a fable. Do you know what a fable is? What lessons can you learn from story characters? Do you know any Japanese fables? Please tell me about it.

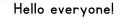
Thank you for doing your spelling practice every week. Let's do our best to write the words correctly and neatly! You can do it!

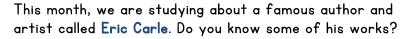
Ms. Gundayao





Arts and Craft





Some of us have probably read his books like "The Very Hungry Caterpillar" and "Brown Bear, Brown Bear, What Do You See?"

In Art class, we will be thinking about what makes Eric Carle's art so special and how he made them. We will also try to make our own Eric Carle inspired art.

I am looking forward to all your creative ideas and techniques! Here are some of Eric Carle's famous works of art.



123









Eric Carle Art

Useful Words

the world of ERIG CARLE

Collage Texture
Layers Contrast
Gradient Technique



Ms. Gundayao



Physical Education

Word Bank

Lock

Thumbs

Double Skip

Criss-cross

Warm up

Run around

Skipping and running better in November!

Hello guys!

This month we will begin by continuing with our iron bar exercises and combinations.

After that, we will do skipping exercises with our jump ropes and follow that up with "running exercise play". This will involve running technique, running drills, relays, and more!

Remember to do your P.E. worksheets completely and have fun!





Mathematics

Which number is the *multiplicand* (number in each group/set)? Which number is the *multiplier* (number of groups)?

8 x 4

Hello my dear 2nd Graders!



I hope you are all well and healthy. Have you tried memorizing the multiplication tables? It can be a little bit confusing, but let's TRY!

This month, we will continue practicing our multiplication tables. Multiplication can be difficult, especially when we start solving story problems. Once we master how to solve those, we can start to make our own story problems. If you have a good problem to share, we can try it in class!



Ms. Gundayao





English Language Arts

Shujitsu 3rd Grade Immersion Newsletter

Words to Know:

two three

four five

into over

starts watch

Time flies! Let's go back in time!

It's almost the end of the year! Don't you think time goes by so fast? How about we go to the past in our English class? Do you know the past tense of these words?

> look watch see

Our new anchor text is The Big Race, where our new characters like cake! Also, can you find any long "a" sound in this sentence?

"Would you like a fudge cake that is shaped like a plane on a huge plate?"

Ms. Mimura





Arts and Craft

Hello 3rd Graders,

Stories from the Past

You did an amazing job on your Wood Art. I saw many creative ideas and I am very impressed by how well you can use saws now.

This month we will create some Australian Aboriginal Art. Aboriginals are the people who originally lived in Australia. Their work can be found inside caves and some are more than 20,000 years old! A lot of their artwork tell different kinds of stories using symbols. We will also begin working on our Keith Haring Collaboration Art.





Scan the QR code or in Seesaw, click "View Original" and click the QR





Our Projects

Aboriginal Art

Keith Haring Collaboration

Useful Keywords

symbols

Earthen colors

Message

culture cotton bud

Mr. Chia





Physical Education

Words to Know:

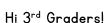
Avoid

Take Flag

Score Spring

Pose

Let's be better in November!



Last month, you guys did very well in both mat exercises and the iron bars. Well done!

This month, we will be learning how to play tag rugby outside in a safe but fun way. After that, we will be using the vault box in the arena! Let's do our best!





Mathematics

Large, Larger Numbers!

Well done learning numbers up to the ten millions place last

We will continue learning Large Numbers up to hundred millions place. Then, we will learn about number lines, and comparing large numbers.

Can you compare the numbers below?

III,954,300 **(**



111,954,003

Million

Ten million

Hundred million

number line

greater than >

less than <

Ms. Mimura







pecial





November 2020





English Language Arts

Hello everyone!


It's November now and autumn is here. Have you taken a walk to a park recently? Did you see any animals? What were their homes like? How did they build it?

"What are animal homes like?"

This month, we will continue to work on our Teacher's Pet unit but we will also start the next one. Our next Anchor text is a non-fiction informational text called Animals Building Homes by Wendy Perkins.

Informational Text = gives facts about a topic.

As we read the anchor text, we will think about how photos and titles help us understand what we are reading better.





Arts and Craft

Inspiration exists, but it has to find you working.

Hello my dear 5th Graders!

It's getting colder outside so please keep yourself warm and try not to get sick. Always wear your mask and wash your hands too!

It has been a challenge to complete our projects on time, but thank you for your great effort and fantastic job on your Mr. and Mrs. artwork. 5A students will finish their project on November 10th. Let's keep going. You can do it!

We didn't get a chance to start our Wire Figure Project so we will do it this month. In this project, we will be focusing mainly on forms of body positions. In this project, we will use clay, wires, needle-nosed pliers and our paint sets to study human forms. I am looking forward to all the dynamic and expressive models you will create.

Mr. and Mrs. Artwork Showcase







- Pablo Picasso

Legs

Arms

Joints Features

Joints

Frame

Torso



Physical Education

Let's play handball!

Hello, 5th graders!

I was really impressed with everyone's effort last month on the iron bar. Many elementary students struggle to do well on the iron bar, but everyone put their best effort into it and did a great job!

This month we will play handball. It is a fun sport we can play outside now that the weather has cooled off. Let's learn the rules and remember how to show good sportsmanship!













Onward

November 2020



English Language Arts

Hello 6th graders!



Last month we quickly finished reading the Half-Chicken story. I was impressed at how well all of you understood the story! Great work!

This month we will read an informational text about plants. Do you have a garden at your house? Have you ever planted a flower? How do flowers grow in nature? Is it different than growing flowers in a garden? Let's think about the answers to these questions and more this month!

Mr. Bond





Physical Education

Nice shot!

Key Words

This month we are going to have fun playing basketball! Basketball is the most popular sport in my hometown of Indiana. So of course I love it! (I'm not so good at it!)

Balance

B.E.E.F

I'm sure all of you have seen basketball. Maybe you have even played it a little. However, do you really know the rules of the game? We will make sure to learn the rules of basketball and play together.

Eyes Elbow

Follow through





Arts and Craft

A picture is worth a thousand words, but a memory is priceless.

Hello 6th Graders,

This month, we will work on finishing our colored wood carvings. I was quite impressed by how some of the work is turning out. So far, we've learned that the balance between water and ink plays an important part about how well the colors turn out on the paper when printing.

Our Projects

Wood Carving - School Memories

The World is our Canvas

<u>Useful Keywords</u>

Balance

Nature

Imagination

Abstract

After we finish the project, we will have a short time to work on a small project. We will call the next project "The World is our Canvas." I am hoping that if the weather is good, we will try to do some outdoor art. For now, please have a look at some of the unfinished wood printings.



















Mr. Chia

