



## English Language Arts

Rain rain go away!

## Tricky Words

all

you

your come

some

said

there

## The Ist Graders want to play!

Hello Ist Graders!

We have had lots of fun, learned lots of things, and made lots of new friends! Let's keep it all up!

From the second term, we will aim to learn more phonics, more tricky words, more vocabularies, and even grammar!

I hope you spend your summer vacation well!

Mrs. Hart

Let's do a P.E. reflection...





## Arts and Craft

## There are no mistakes in art!

Hello Ist Graders!

You have been doing very well so far! Are you enjoying being an elementary 🦊 school student? I have had a lot of fun with you so far this term!

In Art classes, we have explored different colors and had fun making some colorful mini umbrellas for the rainy season.

This year, we will learn about a lot of different things such as lines, space and even a famous artist! I'm looking forward to all the wonderful little worlds that we will create together!

Mr. Chia



## Physical Education

#### Hi Ist Graders! **Useful Words**

We have learned many things in P.E. so far! We learned how to line up well, do Shujitsu Stretching, do the Gurenge dance, take sports tests, and more! Well done, everyone!!!

In July, we will level up our ball throwing skills! After that, we will learn to play fun ball throwing games!

Don't forget to line up quickly and quietly, and remember to drink lots of tea or water because it is hot!



Eye contact

Hands forward

Look forward

Line up

Quickly

Quietly







## Mathematics

## 1st Term Thoughts

**Useful Words** 

plus

minus equals

increase

decrease

## Hello everyone!

This Ist term has been so fast! We just started Math class in May, but it has been a lot of fun. I hope you have enjoyed it too! We have practiced how to count, write numbers in English, and how to make 10. We have even started addition and subtraction.

I'm looking forward to seeing what you can do in the 2<sup>nd</sup> term! Have a nice summer vacation!

Mr. Bond





**Words to Know** 

TARGET SKILL

Text and Graphic Features

TARGET STRATEGY

Short e: Consonants y, w

Author's Word Choice

## English Language Arts

Who are the people in your neighborhood? Hello my dear 2nd Graders!

You are doing well this 1st Term. I am so proud of you! It's getting hot and humid so please drink lots of water, okay?

This month, we will continue our Journeys lesson entitled "Lucia's Neighborhood". Can you describe and say something about the places we've seen when we went around Shujitsu neighborhood? Let's use some ADJECTIVES!

We will also read about "City Mouse and Country Mouse" and try to re-enact the scenes from the story.

Let's have fun learning English!

Ms. Gundayao





## Arts and Craft

"Colors can speak to the soul in a thousand different ways".

Hello everyone!

This month we will continue to use our paint set and finish our Rainbow Fish Project. Are you excited? Let us try to paint neatly and carefully.

Remember these steps:

- I. Wash and rinse.
- 2. Make a rocket (dry your brush).
- 3. 10 yen size (paint).
- 4. Paint from outside.

I am looking forward to doing lots of painting projects with you!

Let's enjoy and have some cool art works!



#### Our Projects

Painting Practice The Rainbow Fish

#### <u>Useful Words</u>

water palette bucket cloth balance mix

rinse brush





## Physical Education

**Useful Words** 

Leap

Point

Turn

Move like ~

Mimic

Copy

## Running head first into July!

Hello 2<sup>nd</sup> graders!

Last month, we played many different ball throwing games and moved like many different animals! Well done!!

In July, we will practice running in different relays and play some tag games

Let's do our best before the holidays!







## Mathematics



Lucia has a bag of  $\pm 10$  coins. She wants to buy a hamburger for  $\pm 550$ . How many  $\pm$  10 coins does she need?

Hello my dear 2nd Graders!





- Oscar Wilde

Summer vacation is almost here! Are you ready to go out and have some fun?

This month we will keep moving at a faster pace. We will study about large numbers up to 1000. It may seem easy, but it can be tricky, so be extra careful. Let's recall our place value ones, tens, hundreds and get to know more about thousands.

One more thing, in this chapter we are learning about how many 10s there are in a number. Do you know how many 10s there are in 1000? If time permits, we will also learn about volume of water.

Ms. Gundayao





Useful Words thousands

> One thousand Greater than

Less than

Compare

Volume





## English Language Arts

Shujitsu 3rd Grade Immersion Newsletter

## July is here!

Words to Know:

blue little

water

cold

live

their

Hello 3rd graders!

It is getting pretty hot! Let's enjoy the last few weeks of school before our summer vacation starts!

This month, we will learn different kinds of plants and animals that are found at sea with our new anchor text, "At Home in the Ocean".

Here's a clue for one of the topics that we will learn:

Can you name a few sea animals and beaches?

Mrs. Hart





## Arts and Craft

### "It's all about having fun and feeling good !."

Hello 3rd Graders!

- Marissa Campbell

This month, summer is just around the corner! It has been amazing to see how much you have grown these few months. We have finished all the scheduled art projects for the lst term. You have worked so quickly on your work! As we only have two lessons in July, we will be having a little bit of fun in Art class.





## Our Projects

Optical Illusion Art Swift Playgrounds

#### Useful Keywords

forward

toggle

group

collect

Mr. Chia



## Physical Education

#### Words to Know:

Backwards Spin

Back Roll

Forward Spin

Front Roll

## Time Flies in July!

Hello 3<sup>rd</sup> graders!

It's already July!? It'll soon be time for Summer vacation!

Last month, we began our training with the iron bars and hurdles. We will continue it in July, but on very hot or rainy days, we will do mat exercises in the arena.

As always, let's stay hydrated and always do our best!

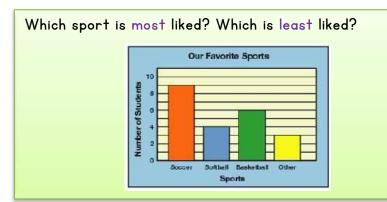
Mr. Smith



Mathematics

## Everyone is a mathematician!

In June, we started learning about tables and bar graphs. We will continue to learn about them in July! This time, we will gather and analyze data.



#### Words to Know:

table

bar graph

tally

most

least

cell

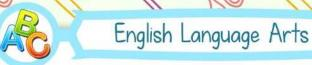
Mrs. Hart











**Important** words:

Author

Conclusion

Detail

Guess

Purpose

Want to

## Food for thought in July

Hi 4th graders! Summer is almost here!!

Last month, we finished studying nk and ng words, we studied some new words (such as under and ground), and we began reading the new anchor text, Where Does Food Come From?

In July, we will revisit what an author does, we will think again about facts and details, and we will try to make guesses, or "conclusions", about what the author of the story wants to tell us.

Let's finish strong before the summer holidays!







Mr. Smith



## Why fit in when you were born to stand out!

Hello 4th Graders!

We have started on our Silhouette Art project and I have been impressed by all your amazing ideas! It's also very good to see how much you have improved your control when using cutter knives! We only have a few lessons left this month so let's have a great one!









Let's have a fun month and look forward to the summer break!

## **Useful Words**

Gradation Value

Silhouette

Balance

Outline

Mr. Chia



# Physical Education

<u>Important</u> words:

Aim

Base

Catch

Gap Outfield

Score

Tag

## Having a ball in July

Hello again, 4th graders!

Wow! It's really getting hot outside!

Last month, we finished our sports tests, and we began playing Kick Baseball.

This month, we will continue to play Kick Baseball, increasing our kicking and fielding skills little by little.

Again, bring your tea bottles and drink lots of fluids!





Mr. Smith

## Mathematics

## Get in line!

Hello, 4th graders!

All of you did an excellent job studying about angles last month! We learned how to use a protractor to measure angles and to draw them! We also learned that there are so many angles around us, but that right angles seem to be the most common in our classroom.

This month is short, but we are going to start studying about different lines and shapes. For example, perpendicular lines, parallel lines, and various quadrilaterals. We won't have time finish this month, so let's think about it over the summer too! It's time to get in line!







Shuitsu 5th Grade Immersion Newsletter



# pecial





July 2021





## English Language Arts



## "Small actions every day leads to big results."

Hello everyone!

It's the last month of the lst term. You have all done an amazing job and I am so proud of you! I loved how your collaborated (worked together) to create your 6 sentence story animations.

This month, we will finish our Journeys unit about Dogs and then start our next unit. The anchor text for this unit is called "Diary of a Spider" by Doreen Cronin. We will practice the Phonics section for this unit this month then read the anchor text when we come back to school in August. You can click the book below if you want to listen to a reading for the anchor text.



Have a great summer everyone!

Mr. Chia





## Physical Education

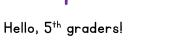
#### Key Words

swing

belly

button

Jump as far as you can!



increasing.

forward

This month, we will continue to work on our long jumps. The distance that you have been able to jump gradually been

As we challenge and push ourselves further, it is important to stay cool and hydrated (drink enough water) as the summer heats up!

Keep up the good work!







## Arts and Craft

You can't use up creativity, the more you use, the more you have.



Hello 5th Graders!

Time flies really fast and soon, Ist Term will come to an end. It has been a challenge to complete our projects on time, but thank you for your great effort and fantastic job on your artworks. Keep it up!

In July, we have very limited time in Art so we will do our best to apply the different techniques that we have learned as well as pencil control, soft touch when shading and gradation in painting. Always remember your light source too! Darken the outer part to create the illusion of depth. Don't forget the shadow part.

#### Useful Words

Value

Shadina

Line spacina

Cross hatching

Stippling

Shadows

Highlight

We only have one art lesson in July and our goal is to complete our Still Life Sketch. Here are some of your friend's artwork. I am impressed at what you have done so far. Job well done!




July 2021





## English Language Arts



Hello, 6th graders!

Last month you put a lot of effort into learning about music. We learned some new music-related words and ideas. You also had a chance to try using the Garage Band app. Your Hickory, Dickory, Dock Remix pieces were very exciting!



This month is very short, but we are going to continue having fun in class. We have finished Ah, Music! and will move on to the next chapter - Schools Around the World. Let's find out about the different kinds of study environments children have in different parts of the world.

Mr. Bond



## Arts and Craft

"Art is too important not to share."

Hello 6th Graders!

- Romero Britto

Almost everyone is done with our favorite place in school project. I wish I could put everyone's pictures in this newsletter but there is not enough space.

This month we will be working together in groups to create our short stop motion animation. We will be using the story that you have studied in English lessons "Click, Clack, Moo" as the base structure for our animations.

Our Project

Stop Motion

Animation

Useful Words

Background Foreground

Frame

Storyboard

# Physical Education

#### **Key Words**

Strike zone

Overhand

Underhand

Layup

Dribble

Pivot



Hello 6<sup>th</sup> graders!





Last month, we began playing Tee Ball on sunny days and Basketball on rainy days, and July will be nearly the same.

We will attempt to transition from Tee Ball to Softball, learning how to pitch, hit, and use all bases. In Basketball, we will attempt to improve our distance shooting, layup ability, and dribbling. Let's do our best!

Mr. Smith





Mr. Chia